

PMS 221A

High impedance passive probe

Features:

- CeramCoreTM
 Hybrid Probe
- Modular Construction
- Coaxial Design
- Interchangeable
 Spring Contact Tip
- IC Contacting System
 0.8 to 1.27 mm pitch
- Unbreakable Reed Switch



The PMS 221A is a 150 MHz, standard sized, 1:1 and 10:1 switchable passive probe designed for instruments having 1 MΩ input resistance. This type of probe is recommended for general purpose probing applications and is adjustable for low frequencies. The probe is rated with 300 V CAT II maximum input voltage and complies with latest safety standards. Like every PMK passive probe the PMS 221A features CeramCoreTM technology. The probe's entire core is made of a high quality ceramic hybrid. Pure coaxial design and laser trimmed resistors ensure highest signal fidelity along the signal path offering high bandwidth and fast risetimes for accurate impulse measurements. All switchable probes offer unbreakable coaxial reed switches for changing between attenuation modes. Our passive probes are equipped with PMKs signature spring loaded, needle sharp tips to support precise and safe measurements minimizing the risk of slipping off the board and produce a short circuit. Various types of tips are available. Besides the spring contact tips there is also a solid tip available at the users choice. Probe tips are interchangeable and can be replaced easily. Basic probe accessories and replacement tips are provided within the scope of delivery or can be purchased separately. The probes mechanical construction is modular and therefore spare probe leads are available. See this datasheet and corresponding documents for further details.



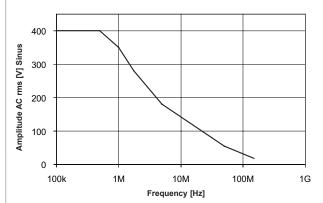
This datasheet supersedes all previously published material. Specifications that are not marked as guaranteed are published as general information to the user. The instrument should have warmed up for at least 20 minutes and the environmental conditions must not exceed the specified limits of the probe. Note that specifications are subject to change without notice.

Electrical Specifications

| Attenuation ratio (switchable) $^{(1)}$ | 1:1 | 10:1 | ± 2 % at DC (at 10:1) |
|--|-----------------------|-----------------------|--------------------------|
| Voltage Coefficient | _ | 0.00025 % / V | |
| Probe Bandwidth | 20 MHz ⁽²⁾ | 150 MHz | (-3 dB) |
| Probe Risetime | 18 ns | 2.4 ns | (10 % – 90 %) |
| Maximum Rated Input Voltage ⁽³⁾ | | | |
| Measurement Category I: | - | 400 V rms, | |
| | | 1250 V transient over | voltage |
| Measurement Category II: | 55 V rms, CAT II | 300 V rms, CAT II | |
| Pollution Degree | 2 | | |

Voltage Derating







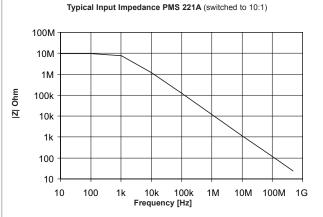
Note that the max. input voltage rating of the probe decreases as the frequency of the applied signal increases.


(1) Connected to oscilloscope with an input impedance of 1 M Ω ± 1 %. (2) at 15 pF input capacitance of the measuring instrument. (3) As defined in IEC 61010-031.

Electrical Characteristics

| | 1:1 | 10:1 | |
|----------------------------|---------------------|---------------|-----|
| Input Resistance (system) | - | 10 MΩ | ±1% |
| Input Capacitance (system) | 78 pF | 13 pF | |
| | incl. oscilloscope. | | |
| Compensation Range | - | 15 pF – 40 pF | |
| Input Coupling of | 1 MΩ AC / DC | 1 MΩ AC / DC | |
| the Measuring Instrument | | | |

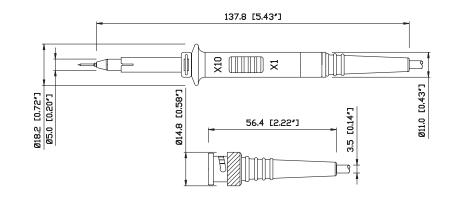
Input Impedance





Mechanical Characteristics

| Weight (probe only) | 49 g |
|---------------------|-------|
| Cable Length | 1.2 m |
| Probe Tip Diameter | 5 mm |



© 2014 PMK GmbH



Environmental Specifications

| Altitude |
|---------------------------|
| Temperature range |
| Maximum relative humidity |

operating non-operating operating non-operating operating up to 2000 m up to 15000 m 0 °C to +50 °C -40 °C to +71 °C 80 % relative humidity for temperatures up to +31 °C, decreasing linearly to 40 % at +50 °C

Declaration of Conformity

The manufacturer declares the conformity of his products with the actual required safety standards in accordance with the Low Voltage Directive (LVD)2006/95/EC:

CEI/IEC 61010-031:2008

Safety requirements for electrical equipment for measurement, control and laboratory use.

Part 031: Safety requirements for hand-held probe assemblies for electrical measurement and test.

WEEE/ RoHS Directives

PMK electronic products are classified within the WEEE/ RoHS* category list as monitoring and control equipment (category 9). Category 9 products are exempt from the restrictions under the scope of the RoHS directive.

Your help and efforts are required to protect and keep clean our environment. Therefore return any electronic product at the end of its life either to Service Department of PMK Mess- und Kommunikationstechnik GmbH or take care of separate WEEE collection and professional WEEE treatment yourself. Do not dispose as unsorted municipal waste.

* EC Directives:

| WEEE Directive 2002/96/EC | _ | Waste Electrical and Electronic Equipment |
|---------------------------|---|--|
| RoHS Directive 2002/95/EC | - | Restriction of the use of certain Hazardous Substances |
| | | in Electrical and Electronic Equipment |



Scope of Delivery PMS 221A Order No. 820-221-A00

- Probe
- Ground Blade 5.0
- Ground Lead 22 cm
- IC-Caps 0.8 to 1.27 mm pitch
- Instruction Manual
- Insulating Cap 5.0

- Protection Cap 5.0
- Solid Tip 0.8 mm
- Spring Tip 0.8 mm
- Sprung Hook 5.0
- Adjustment Tool

Safety Information

To avoid personal injury and to prevent fire or damage to this product or products connected to it, review and comply with the safety informations stated in the manual before using this product. Be aware that if you use this probe assembly in a manner not specified the protection this product provides may be impaired.

Only qualified personnel should use this probe assembly.

+49 (0) 6196 5927 - 939

Manufacturer

Fax:

PMK Mess- und Kommunikationstechnik GmbH Königsteiner Str. 98 65812 Bad Soden, Germany Internet: www.pmk.de Tel: +49 (0) 6196 5927 - 930 E-Mail: sales@pmk.de

Revision E – March 2014